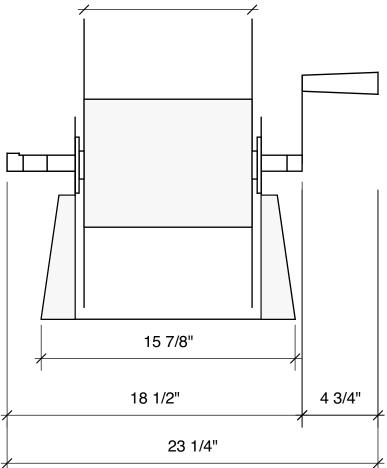


MR300SS Hose Reel

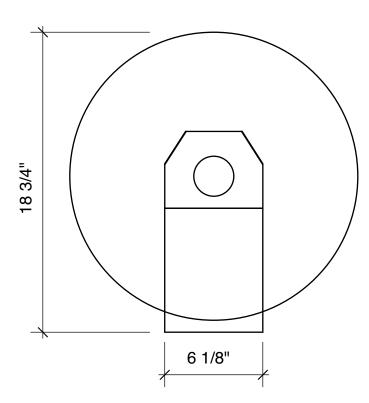
Dimensional Drawing

FRONT VIEW

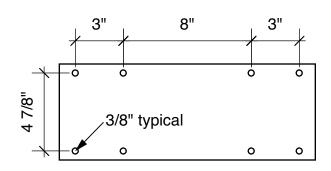
10 1/2"



SIDE VIEW



BOTTOM VIEW



All dimensions are ±1/8".

All dimensions are subject to change without notice.